

How to add IP camera with custom protocol

Title:	How to add IP camera with custom protocol	Version:	v1.0	Date:	30/11/2018
Product:	NVR			Page:	1 of 4

# How to add IP camera with custom protocol

### **Description**

Custom protocol is created by users with RTSP and 554 port. Then, IP cameras can be added to NVR by custom protocol to get naked stream.

*Note*: As for Hikvision cameras, the stream paths are as below. It is enough to fill in one kind of them.

**Main stream**: *streaming/channels/101* or *ch1/main/av\_stream*; **Sub stream**: *streaming/channels/102* or *ch1/sub/av\_stream*.

#### 1.1 Preparation

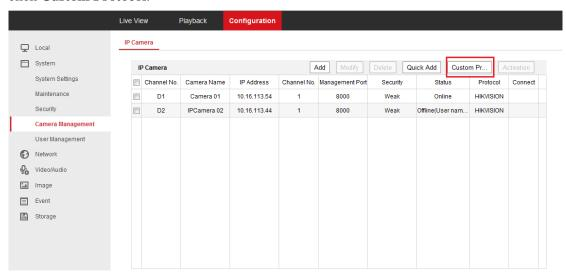
Cameras, NVRs, Switch, Computer

*Note*: The methods below are based on the webpage of NVR.

### 1.2 How to create a custom protocol:

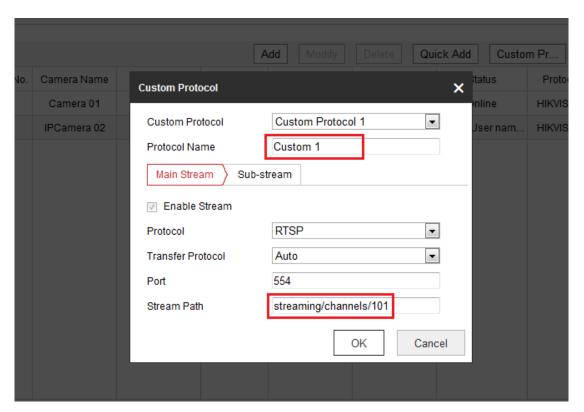
#### Steps:

- 1. Connect the cameras, NVRs and the computer to the switch. And make sure the network is reachable.
- 2. Login the webpage of NVR, and go to Configuration->system-> camera Management-> IP Camera, click Custom Protocol.

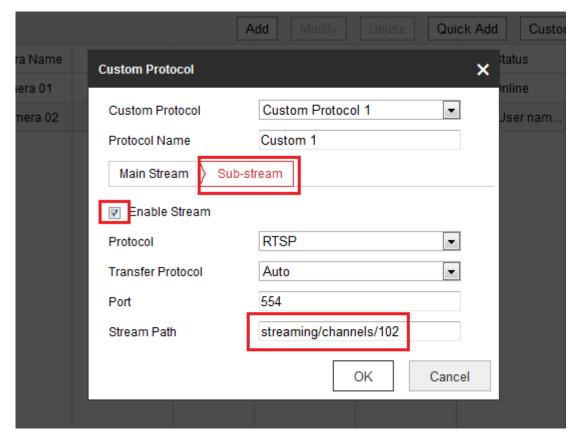


3. Select **Custom Protocol 1**, type in the **Protocol Name** and **Stream Path** of Main stream: *streaming/channels/101*.

Title:	How to add IP camera with custom	protocol	Version:	v1.0	Date:	30/11/2018
Product:	NVR				Page:	2 of 4



4. Click Sub stream and Enable Stream, then type in the Stream Path of Sub stream: streaming/channels/102.



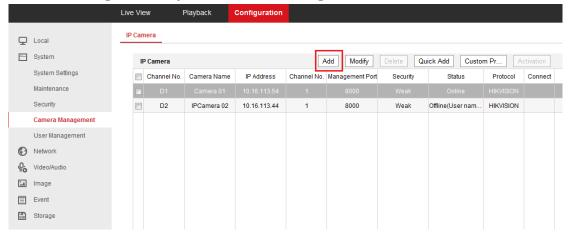
5. Click **OK**, so far, the custom protocol is created successfully.

Title:	How to add IP camera with custom	protocol	Version:	v1.0	Date:	30/11/2018
Product:	NVR				Page:	3 of 4

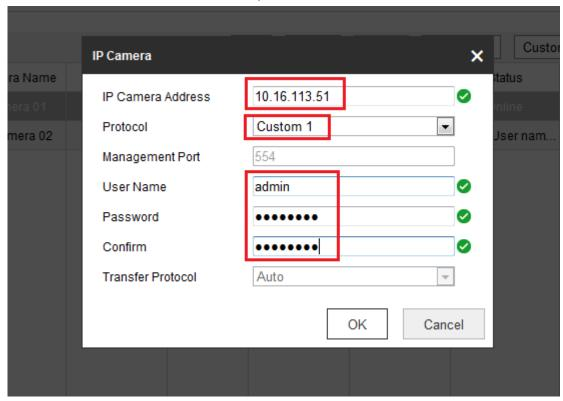
## 1.3 How to add cameras with custom protocol:

#### Steps:

1. Go to Configuration->system-> camera Management-> IP Camera, and click Add.

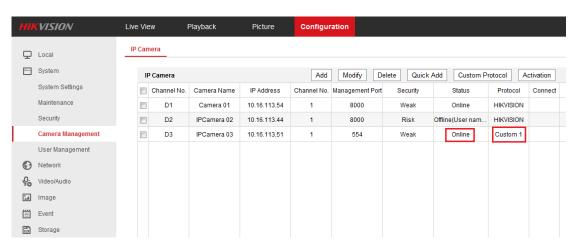


2. Type in the **IP Camera Address**, and choose the **Custom 1** protocol which has been created before. Then fill in the **User Name** and **Password**, click **OK**.



3. Finally, the IP camera is online with **Custom 1** successfully.

Title:	How to add IP camera with custom	protocol	Version:	v1.0	Date:	30/11/2018
Product:	NVR				Page:	4 of 4



*Note*: Management port of custom protocol is 554 port. Hikvision protocol is 8000 port and Onvif protocol is 80 port.

